

# **Table of Contents**

Introduction	3
About the Institution	4
Mission/Vision	4
Accreditation	4
Institutional Accreditation	4
Programs with Specialized Accreditation	5
Administration	7
Board of Trustees	7
Executive Team	7
Organization Chart	8
District Demographics	9
District Household and Family Characteristics	10
Educational Attainment within Triton District	10
Race/Ethnicity Distribution within Triton District	11
Active Programs of Study	12
Student Demographics: Fall 2024	17
Gender	17
Race/Ethnicity by Gender	17
Age Group Distribution	18
Pell Eligible and First-Generation Students	18
Enrollment Trend – Last Five Years	19
Enrollment Trend in the Fall Term, 2020-2024	19
Fall Term Enrollment Headcount, 2020-2024 by Credit Load	20
Average Student Credit Load in the Fall Term, 2020-2024	20
Fall Term Enrollment Headcount, 2020-2024 by Gender	21
Fall Term Enrollment Headcount, 2020-2024 by Residency	21
Race/Ethnic Breakdown of Students Enrolled in Fall Term, 2020-2024	22
Average Age of Students Enrolled in Fall Term, 2020-2024	22
Credit Hour Enrollment by Student Type in Fall Term, 2020-2024	23
Fall Term Enrollment Headcount, by In-District Towns	
Dual Credit Enrollment, Fall Term, 2020-2024	
Enrollment by Program/Concentration – Fall 2024	
·	

Arts and Sciences	30
Business and Technology	31
Adult Education	32
Degree Completions	33
Completers Counts/Degrees Awarded Counts, FY20-FY24	33
Completers by Subject/Department and Fiscal Year	34
Completion by Degrees/Certificates and Fiscal Year	35
Student Success	39
Outcomes after Eight Years: Full-Time, First-Time Students, 2015-16 Cohort	39
Retention Rate of Full-Time, First-Time Degree/Certificate Seeking Students	39
Graduation Rate of Full-Time, First-Time Degree/Certificate Seeking Students	40
Transfer-out Rate of Full-Time, First-Time Degree/Certificate Seeking Students	40
Top Four-Year Institutions Triton Students Transferred	41
Tuition, Fees, and Financial Aid	42
Tuition	42
Fees	42
Financial Aid (All Students) – Fall 2022	43
Financial Aid (Full-Time, First-Time Students) – Fall 2022	43
Employees	44
Employment Status Breakdown: Fall 2024	44
Instructional/Non-Instructional, by Race/Ethnicity and Gender Identity: Fall 2024	44
Facilities	45
Finance	46
Revenues	46
Expenditures by Program	46

# Introduction

The Triton College 2024 Fact Book presents important statistics about Triton College on several topics including academic programs, student enrollment, graduates, student success, financial aid, facilities, and finance. The information covers the latest five-year period.

Questions on any information appearing in this document may be sent to research@triton.edu.

## **About the Institution**

#### Mission/Vision

#### MISSION STATEMENT

Valuing the individual, educating and serving the community.

#### **VISION STATEMENT**

A community with equitable opportunity for growth and success.

#### Accreditation

#### **Institutional Accreditation**

Triton College is accredited by the Higher Learning Commission.

#### HLC may be reached at:

The Higher Learning Commission 230 South LaSalle Street Chicago, IL 60604

Telephone: (800) 621-7440/(312) 263-0456

Fax: (312) 263-7462

Email: info@hlcommission.org

Web site: <a href="http://www.hlcommission.org/">http://www.hlcommission.org/</a>

# **Programs with Specialized Accreditation**

Aligned with External Certification/Licensure

<b>Automotive Technology</b>	Accrediting Agency	Certification and Licensure
Programs		
General Motors/ACDelco	Automotive Service Excellence	Automotive Service Excellence
AAS	Education Foundation (ASE)	(ASE) Certification(s) – students
		must pass two
Automotive Service	Automotive Service Excellence	Automotive Service Excellence
Department Management	Education Foundation (ASE)	(ASE) Certification(s) optional
AAS		
Automotive Technology	Automotive Service Excellence	Automotive Service Excellence
Certificate and AAS	Education Foundation (ASE)	(ASE) Certification(s) optional
Automotive Brake and	Automotive Service Excellence	Automotive Service Excellence
Suspension Certificate	Education Foundation (ASE)	(ASE) Certification(s) optional
Automotive Engine	Automotive Service Excellence	Automotive Service Excellence
Performance Certificate	Education Foundation (ASE)	(ASE) Certification(s) optional
Automotive Engine Repair	Automotive Service Excellence	Automotive Service Excellence
Certificate	Education Foundation (ASE)	(ASE) Certification(s) optional
Automotive Transmission	Automotive Service Excellence	Automotive Service Excellence
Repair Certificate	Education Foundation (ASE)	(ASE) Certification(s) optional
•	, ,	, , ,
<b>Business Programs</b>	Accrediting Agency	Certification and Licensure
Human Resources	Accreditation Council for	Not applicable
Management AAS	Business Schools and Programs	a see appearance
Accounting/Finance AAS	Accreditation Council for	Not applicable
	Business Schools and Programs	- See approximate
Accounting and Business	Accreditation Council for	Not applicable
Administration AS	Business Schools and Programs	Tr
Business Management AAS	Accreditation Council for	Not applicable
	Business Schools and Programs	11
<b>Health Careers Programs</b>	Accrediting Agency	Certification and Licensure
Certified Medical Assistant	Commission on Accreditation of	Certified Medical Assistant
	Allied Health Education	(CMA) American Association of
	programs (CAAHEP)	Medical Assistants (AAMA)
		Certification Exam
Diagnostic Medical	Commission on Accreditation of	American Registry for Diagnostic
Sonography	Allied Health Education	Medical Sonography (ARDMS)
2 1 3	programs (CAAHEP)	Exam
Emergency Medical	Not applicable	National Registry of Emergency
Technology		Medical Technician (NREMT)
		Examination
Fire Science	Fire and Emergency Services	State Fire Marshall Examination of
	Higher Education (FESHE)	the Completed Certificate
Nurse Assistant	Not applicable	State certification through Illinois
~	The second secon	<u> </u>
		(IDPH)
	approximate	Department of Public Health

Ophthalmic Technician	The International Council of	International Joint Commission on
	Accreditation (ICA)	Allied Health Personnel in
		Ophthalmology
Radiologic Technology	Joint Review Committee on	American Registry of Radiologic
	Education in Radiologic	Technologists (ARRT)
	Technology (JRCERT)	Certification Exam
		Illinois Emergency Management
		Agency (IEMA)/Division of
		Nuclear Safety (DNS) for Illinois
		State License
Registered Nurse	Accreditation Commission for	Registered Nurse Examination
	Education in Nursing (ACEN)	(NCLEX-RN)
		State License through Illinois
		Department of Financial and
		Professional Regulation (IDFPR)
Sterile Processing	Not applicable	Graduates qualify to apply to the
Technician		Healthcare Sterile Processing
		Association (HSPA) for eligibility
		to sit for the Certified Registered
		Central Service Technician
		(CRCST) Examination
Surgical Technology	Accreditation Review Council on	Graduates qualify to apply to the
	Education in Surgical Technology	National Board of Surgical
	(ARC-STSA) and	Technology and Surgical Assisting
	Commission on Accreditation of	for eligibility to sit for the certified
	Allied Health Education	Surgical Technologist (CST)
	programs (CAAHEP)	Examination

Where necessary or appropriate to its educational purposes, Triton maintains specialized accreditations for its programs to ensure that students are appropriately prepared to achieve in their educational and/or occupational goals.

# Administration

#### **Board of Trustees**

Mark R. Stephens Chairman

Diane Viverito Vice Chairwoman

Tracy Jennings Secretary

Luke CassonBoard MemberGlover JohnsonBoard MemberElizabeth PotterBoard MemberRichard B. ReganBoard MemberKailee HarperStudent Trustee

#### **Executive Team**

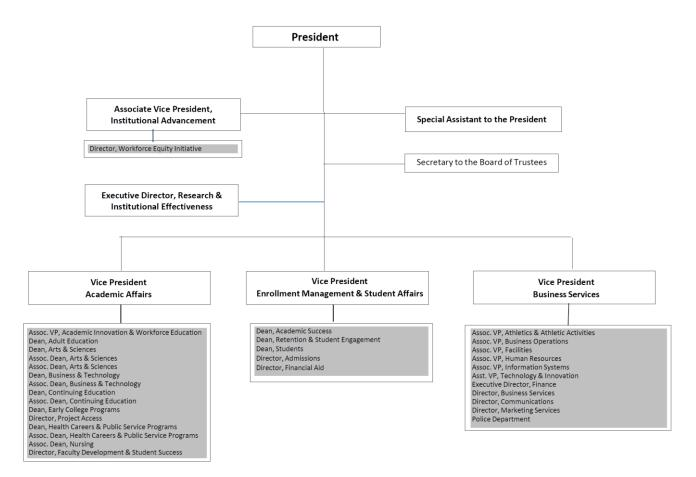
Mary-Rita Moore President

Susan Marie Campos Vice President, Academic Affairs Sean Sullivan Vice President, Business Services

Jodi Koslow Martin Vice President, Enrollment Management

and Student Affairs

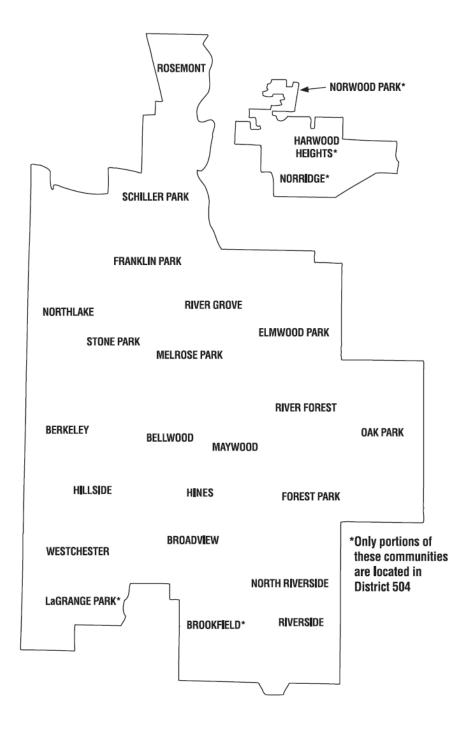
# **Organization Chart**



Effective August 2024

# **District Demographics**

The District consists of the following cities: Bellwood, Berkeley, Broadview, Brookfield (\*), Elmwood Park, Forest Park, Franklin Park, Harwood Heights (\*), Hillside, Hines, LaGrange Park (\*), Maywood, Melrose Park, Norridge (\*), North Riverside, Northlake, Norwood Park, Oak Park, River Forest, River Grove, Riverside, Rosemont (\*), Schiller Park, Stone Park, and Westchester.



# **District Household and Family Characteristics**

	Household	Family
Median Income	\$76,822	\$96,133
Average Household Size	2.69	3.36

Table 1: District Household and Family Characteristics

Data Source: Census.gov, American Community Survey (ACS) data 2021

#### **Educational Attainment within Triton District**

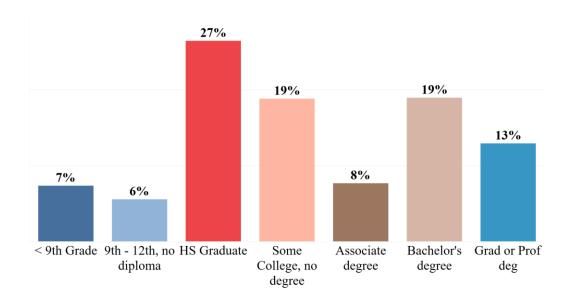


Chart 1: Educational Attainment within Triton District

Data Source: Census.gov, American Community Survey (ACS) data 2021

## **Race/Ethnicity Distribution within Triton District**

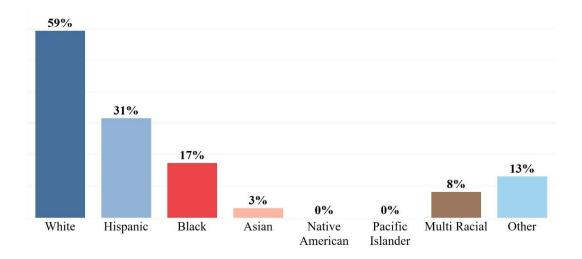


Chart 2: Race/Ethnicity Distribution

Data Source: Census.gov, American Community Survey (ACS) data 2021

People who identify their ethnicity as Hispanic may be of any race

0% for a category in the chart indicates that the percentage for that category is less than 1%

#### **Age Group Distribution within Triton District**

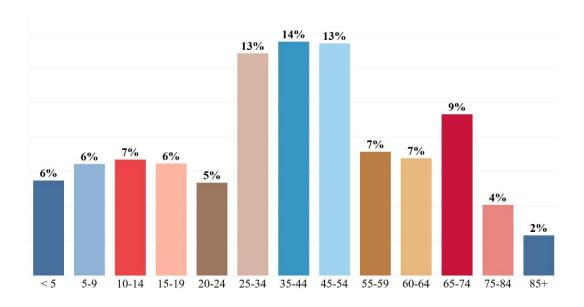


Chart 3: Age Group Distribution within Triton District
Data Source: Census.gov, American Community Survey (ACS) data 2021

# **Active Programs of Study**

As of Fall 2024, Triton has 132 active credit degree and certificate programs -39 Associates degree programs and 93 certificates.

**Associate Degree Programs** 

Associate Degree Programs					
Curriculum Code	Academic Program	Title			
U224A	AAD.AA.AA	Associate in Arts Degree	60		
C248A	ARC.ARC.AAS	Architecture A.A.S.	60		
C235A	ARC.IBC.AAS	Construction Technology	61		
U230A	ASD.AS.AS	Associate in Science Degree	60		
C247D	AUT.AUT.AAS	Automotive Technology Degree	67		
C209A	AUT.DSL.AAS	Diesel and Transportation Technology (AAS)	61		
C247C	AUT.GMC.AAS	Automotive: General Motors/AC Delco Degree	73		
C247J	AUT.PAC.AAS	Honda/Acura (PACT) Degree	72		
C247E	AUT.SDM.AAS	Automotive Service Department Management Degree	64		
C226B	BIS.BTC.AAS	Biotechnology Laboratory Technician Degree	61		
C206A	BUS.ACC.AAS	Accounting/Finance Degree	60		
C206J	BUS.HRM.AAS	Human Resource Management Degree	60		
C206B	BUS.MGT.AAS	Business Management Degree	60		
C280A	CE.FET.AAS	Facilities Engineering Technology Degree	66		
C207A	CIS.CIS.AAS	Computer Information Systems Degree	60		
C207F	CIS.CNT.AAS	Computer Network and Telecommunications Systems Degree	60		
C207S	CIS.CYB.AAS	Cybersecurity & Information Assurance Degree	60		
C207G	CIS.SWD.AAS	Software Development Degree	60		
C243A	CJA.CJA.AAS	Criminal Justice Administration A.A.S. Degree	60		
C217E	DMS.DMS.AAS	Diagnostic Medical Sonography Degree	60		
C220A	EDU.ECE.AAS	Early Childhood Education A.A.S. Career Pathway	60.5		
C248V	ENT.ENT.AAS	Engineering Technology/Mechanical Design Degree	60		
C249V	ENT.MEC.AAS	Engineering Technology/Mechatronics Degree	60		
C243B	FIR.FIR.AAS	Fire Science Degree	66		
L224A	GEN.GEN.AGS	Associate in General Studies Degree	60		
C206M	HIA.BKG.AAS	Hospitality Industry Administration: Baking & Pastry Degree	63		
C206L	HIA.CUL.AAS	Hospitality Industry Administration Culinary Arts Degree 6			
С206Н	HIA.HMM.AAS	HIA: Hotel/Motel Management Degree	64		
C206F	HIA.RST.AAS	HIA: Restaurant Management Degree	62		
C201A	HRT.HRT.AAS	Horticulture Degree	61		
C201E	HRT.SAG.AAS	Horticulture: Sustainable Agriculture Technology Degree	60		

**Associate Degree Programs** (cont.)

Curriculum Code	Academic Program	Title	Credit Required
C218A	NUR.NUR.AAS	Nursing, Associate Degree	60
C217I	OPH.OPH.AAS	Ophthalmic Technician Degree	60
C217C	RAS.RAS.AAS	Radiologic Technology Degree	60
C260A	REN.REN.AAS	Renewable Energy Technology Degree	60
C217D	RSC.RSC.AAS	Respiratory Care	68
C216C	SRT.SRT.AAS	Surgical Technology Degree	63
C249C	VIC.DPH.AAS	Digital Photography Degree	60
C248C	VIC.VIC.AAS	Visual Communication-Graphic Design Degree	60

Table 2: Fall 2024 Active Degree Programs Data Source: ICCB Curriculum Master File

		Certificate Programs	
Curriculum Code	Academic Program	Title	Credit Required
C448T	ARC.ARC.CERT	Architectural Technology Certificate	21
C548M	ARC.BMA.CERT	Building Information Modeling/BIM Advanced Certificate	6
C446G	ARC.CPT.CERT	Carpentry Certificate	17
С446Н	ARC.PLM.CERT	Plumbing Certificate	20
C448X	ARC.STD.CERT	Architectural Design Certificate	32
C347C	AUT.AUT.CERT	Automotive Technology Certificate	52
C447B	AUT.BRK.CERT	Brake and Suspension Certificate	19
C447G	AUT.CVT.CERT	Truck Brake and Suspension Certificate	20
C447C	AUT.EGP.CERT	Engine Performance Certificate	24
C447D	AUT.ENR.CERT	Light Vehicle Maintenance Certificate	15
C347J	AUT.PAC.CERT	Honda/Acura (PACT) Certificate	57
C447I	AUT.TDR.CERT	Truck Dr Train Repair Certificate	26
C447H	AUT.TER.CERT	Truck Engine Repair Certificate	16
C447E	AUT.TRN.CERT	Automotive Transmission Repair	22
C319A	BAR.BAR.CERT	Barber Certificate	50
C306A	BUS.ACC.CERT	Accounting Assistant	31
C307D	BUS.ADA.CERT	Executive Assistant Certificate	28
C407D	BUS.ADM.CERT	Program Assistant Certificate	18
C416A	BUS.BKK.CERT	Bookkeeping Certificate	16
C408G	BUS.CDI.CERT	Cannabis Dispensary Certificate	16

	Certificate Programs (cont.)				
Curriculum Code	Title				
C501A	BUS.CPA.CERT	Certified Public Accountant Pathway (CPA Pathway) Advanced Cert	32		
C406D	BUS.ETR.CERT	Entrepreneurship Certificate	30		
C306K	BUS.FSV.CERT	Financial Services Certificate	31		
C306F	BUS.HRM.CERT	Human Resource Management Certificate	30		
C306B	BUS.MGT.CERT	Business Management Certificate	30		
C510A	BUS.PAR.CERT	Paralegal Studies Certificate	31		
C306M	BUS.SCM.CERT	Supply Chain Management Certificate	30		
C306L	BUS.SOC.CERT	Social Media Digital Marketing Certificate	30		
C381A	CE.CSM.CERT	Critical Systems Maintenance Certificate	33		
C380A	CE.FET.CERT	Facilities Engineering Technology Certificate	33		
C384A	CE.HOS.CERT	Hospitality Facilities Maintenance	33		
C382A	CE.HTH.CERT	Healthcare Facilities Maintenance Certificate	33		
C383A	CE.MOM.CERT	Mobile Maintenance Certificate	33		
C407N	CIS.APL.CERT	A+ Microcomputer Technician Certificate	9		
C407W	CIS.CCN.CERT	Cisco Certified Network Associate (CCNA) Preparation Cert	12		
C407U	CIS.CLD.CERT	Cloud Computing Systems Certificate	21		
C407S	CIS.CYB.CERT	Cybersecurity & Information Assurance Certificate	24		
C407V	CIS.DBS.CERT	Database Systems Certificate	24		
C405C	CIS.LSA.CERT	Linux System Administrator Certificate	18		
C407M	CIS.NTM.CERT	Network Management Certificate	18		
C405B	CIS.NWT.CERT	Network Technician Certificate	12		
C407O	CIS.OAP.CERT	Office Applications Cert-Prep for Microsoft Certification	6		
C405A	CIS.SAD.CERT	Security Administrator Certificate	18		
C407Y	CIS.SYA.CERT	Systems Administration Certificate	24		
C407J	CIS.WEB.CERT	Web Design and Technologies Certificate	30		
C515C	CIS.WPA.CERT	Windows Programming Advanced Certificate	18		
C407Z	CIS.WSA.CERT	Windows System Administrator Certificate	18		
C443B	CJA.LAE.CERT	Criminal Justice Adm Law Enforcement Certificate	27		
C443E	CJA.PAT.CERT	Police Academy Training Certificate	24		
C443D	CJA.ROT.CERT	Reserve Officer Training Certificate	23		
C318A	CMA.CMA.CERT	Certified Medical Assistant	32		
C346F	COT.MNT.CERT	Construction Management Certificate	30		
C317E	DMS.DMS.CERT	Diagnostic Medical Sonography Certificate	38		

	Certificate Programs (cont.)				
Curriculum Code	11tle				
C517G	DMS.VAS.CERT	Vascular Technology in Sonography	16		
C420C	ECE.CDA.CERT	EC Career Pathway Level II Cert-Gate to Opportunity Level II Credential	16		
C520A	EDU.CCA.CERT	EC Administration & Management Advanced Certificate - Gate to Opportunity III Dir Level I Cred	27.5		
C320A	EDU.ECE.CERT	EC Advanced Car Pathway Level III-Gate to Opportunity Level III Credential	28.5		
C420B	EDU.ITC.CERT	Infant/Toddler Care Certificate	22		
C444A	EMS.EMS.CERT	Emergency Medical Technician Certificate	8		
C548E	ENT.CAD.CERT	Engineering Technology/CAD Advanced Certificate	13		
C348B	ENT.DSN.CERT	Engineering Technology Design Certificate	25		
C446I	ENT.ELC.CERT	Engineering Technology/Electrical Certificate	16		
C448S	ENT.FAB.CERT	Engineering Technology/Fabrication Certificate	24		
C448V	ENT.MEC.CERT	Engineering Technology/Mechatronics Certificate	21		
C448Z	ENT.RBW.CERT	Engineering Technology/Robotics Welding Certificate	22		
C448Y	ENT.WEL.CERT	Engineering Technology/Welding Certificate	16		
C385A	FET.CMB.CERT	Commercial Building Sustainability Certificate	35		
C444F	FIR.AFO.CERT	Advanced Fire Officer	14		
C444H	FIR.APP.CERT	Fire Apparatus Engineer	3		
C444D	FIR.BOP.CERT	Basic Operations Firefighter	16		
C444E	FIR.CFO.CERT	Company Fire Officer	13		
C343A	FIR.FIR.CERT	Fire Science Certificate	39		
C444G	FIR.PRV.CERT	Basic Fire Prevention Officer	6		
C444I	FIR.SFT.CERT	Fire Department Safety Officer	6		
С306Н	HIA.BKG.CERT	Baking and Pastry Certificate	31		
C306J	HIA.BVM.CERT	Beverage Management Certificate	30		
C420A	HIA.CUL.CERT	Culinary Training Certificate	30		
C406F	HIA.HMM.CERT	HIA: Hotel/Motel Certificate	31		
C306C	HIA.RST.CERT	HIA: Restaurant Management Certificate	33		
C401H	HRT.GGO.CERT	Horticulture-Greenhouse Grow Certificate	16		
C401C	HRT.GRM.CERT	Horticulture-Grounds Maintenance Certificate	29		
C401G	HRT.PAA.CERT	Horticulture-Pesticide Applicator Certificate	6		
C401I	HRT.SAG.CERT	Horticulture: Sustainable Agriculture Certificate	30		
C401E	HRT.SFD.CERT	Horticulture: Sustainable Food Production Certificate	16		
C437A	HSE.IWL.CERT	Integrative Wellness Certificate	9		
C336A	HSE.PTR.CERT	Personal Trainer Certificate	20		

Certificate Programs (cont.)				
Curriculum Code	Academic Program	Title	Credit Required	
C436B	HSE.SCP.CERT	Sports Conditioning Certificate	9	
C436A	HSE.SMG.CERT	Sport Management Certificate	9	
C417E	NAS.NAS.CERT	Nurse Assistant Certificate	6	
C360A	REN.REN.CERT	Renewable Energy Technology Certificate	29	
C417G	SPT.SPT.CERT	Sterile Processing Technician Certificate	12	
C348O	VIC.DPH.CERT	Digital Photography Certificate	30	
C348C	VIC.GRD.CERT	Visual Communication-Graphic Design Certificate	30	

Table 3: Fall 2024 Active Certificate Programs Data Source: ICCB Curriculum Master File

# **Student Demographics: Fall 2024**

# Gender

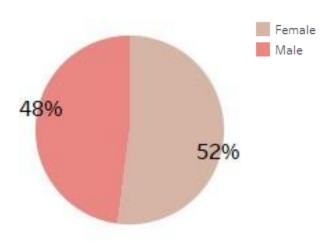


Chart 4: Fall Enrollment Gender, Fall 2024

Data Source: 10<sup>th</sup> day data

# Race/Ethnicity by Gender

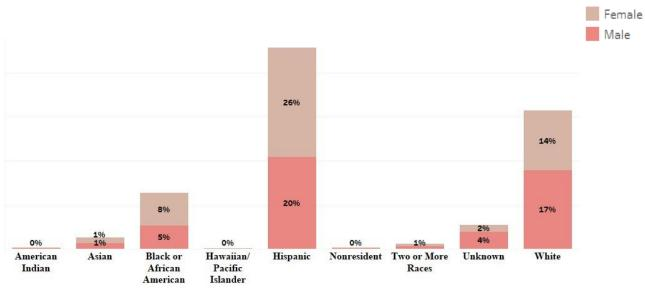


Chart 5: Fall Enrollment Race/Ethnicity by Gender, Fall 2024 Data Source: 10<sup>th</sup> day data

## **Age Group Distribution**

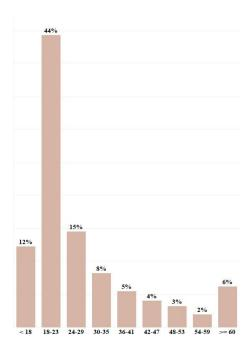


Chart 6: Fall 2024 Enrollment Age Distribution

Data Source: 10<sup>th</sup> day data

# **Pell Eligible and First-Generation Students**

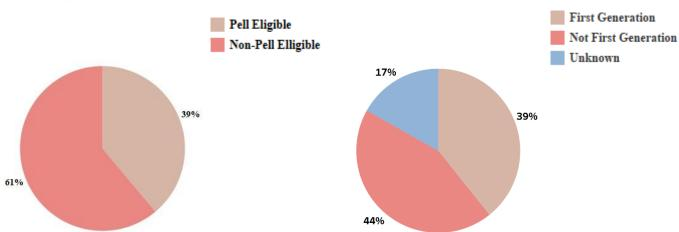


Chart 7: Fall 2024 Enrollment Pell Eligible Data Source: 10<sup>th</sup> day data

Chart 8: Fall 2024 Enrollment First Generation Data Source: 10<sup>th</sup> day data

(Pell Eligible and First-Generation Percentages are calculated for the credit student population; excluding Dual Credit)

# **Enrollment Trend – Last Five Years**

#### **Definitions**

Credit Student: A student enrolled in college level or developmental education courses

Non-Credit Student: A student enrolled only in Adult Education or Continuing Education courses

New Student: A student who is enrolling for the first time at Triton College

10th Day: The enrollment census day for federal and state reporting

#### **Enrollment Trend in the Fall Term, 2020-2024**

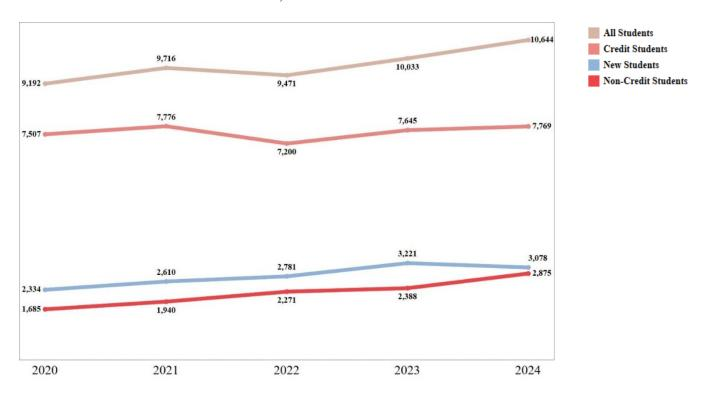


Chart 9: Fall Term Enrollment Headcount, 5-yr trend

Data Source: 10<sup>th</sup> day data

# Fall Term Enrollment Headcount, 2020-2024 by Credit Load

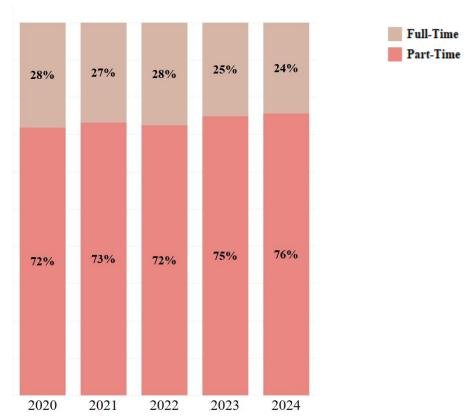


Chart 10: Fall Term Enrollment Headcount, Credit Load Data Source: 10<sup>th</sup> day data

# Average Student Credit Load in the Fall Term, 2020-2024

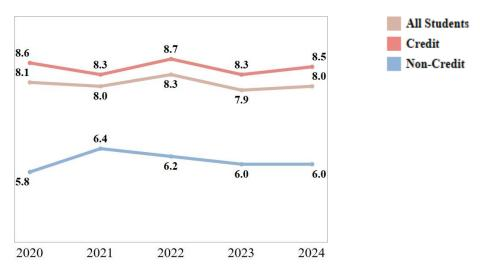


Chart 11: Fall Enrollment Average Credit Load, 5-yr Trend Data Source:  $10^{\rm th}$  day data

# Fall Term Enrollment Headcount, 2020-2024 by Gender

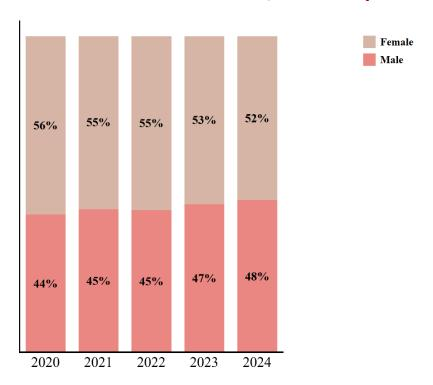


Chart 12: Fall Term Enrollment Headcount, Gender Data Source: 10<sup>th</sup> day data

# Fall Term Enrollment Headcount, 2020-2024 by Residency

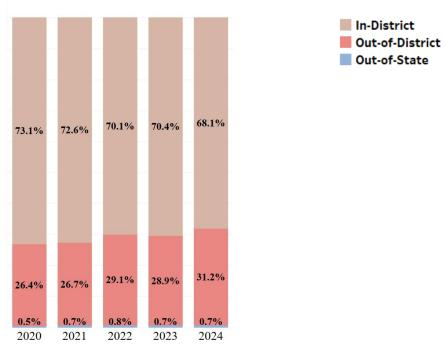


Chart 13: Fall Term Enrollment Headcount, Residency Data Source:  $10^{th}$  day data

# Race/Ethnic Breakdown of Students Enrolled in Fall Term, 2020-2024

Year/Term				
Fall '20	Fall '21	Fall '22	Fall '23	Fall '24
0%	0%	0%	1%	0%
3%	4%	3%	3%	3%
14%	13%	13%	12%	13%
0%	0%	0%	0%	0%
40%	42%	43%	43%	46%
6%	5%	4%	5%	6%
1%	0%	1%	1%	1%
36%	36%	36%	35%	31%
	0% 3% 14% 0% 40% 6% 1%	Fall '20 Fall '21  0% 0%  3% 4%  14% 13%  0% 0%  40% 42%  6% 5%  1% 0%	Fall '20         Fall '21         Fall '22           0%         0%         0%           3%         4%         3%           14%         13%         13%           0%         0%         0%           40%         42%         43%           6%         5%         4%           1%         0%         1%	Fall '20         Fall '21         Fall '22         Fall '23           0%         0%         0%         1%           3%         4%         3%         3%           14%         13%         13%         12%           0%         0%         0%         0%           40%         42%         43%         43%           6%         5%         4%         5%           1%         0%         1%         1%

Table 4: Fall Enrollment Race/Ethnicity, 5-yr Trend

Data Source: 10<sup>th</sup> day data Note: 0% indicates less than 1%

## Average Age of Students Enrolled in Fall Term, 2020-2024

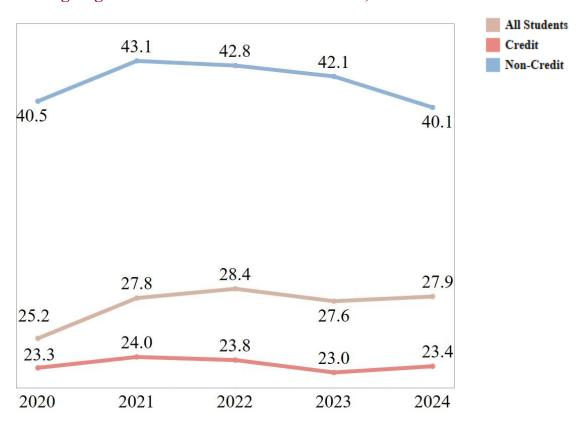


Chart 14: Fall Enrollment Average Age, 5-yr Trend

Data Source: 10<sup>th</sup> day data

# Credit Hour Enrollment by Student Type in Fall Term, 2020-2024

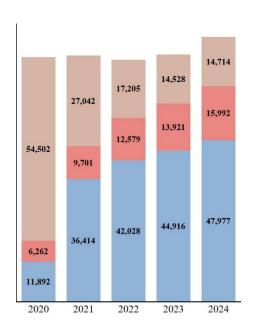


Chart 15: All Students Credit Hours

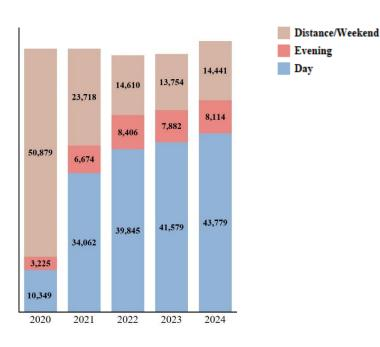


Chart 16: Credit Students Credit Hours

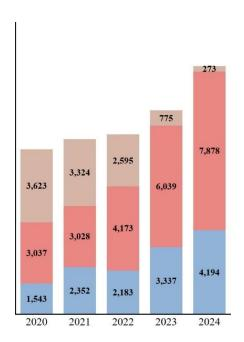


Chart 17: Non Credit Students Credit Hours Data Source: 10<sup>th</sup> day data

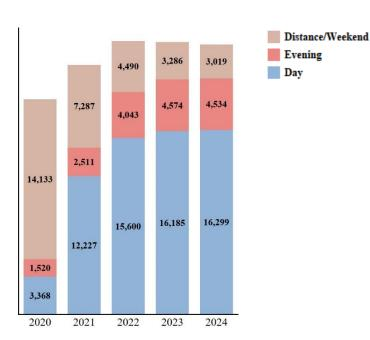


Chart 18: New Students Credit Hours Data Source: 10<sup>th</sup> day data

# Fall Term Enrollment Headcount, by In-District Towns as compared to the Census Population Data 2020-2024

TABLE 10		Total Headcount					% Change	% Change	
Town	Sector I	Population**	Fall '20	Fall '21	Fall '22	Fall '23	Fall '24	'20-'24	'23-'24
Bellwood	C	18778	346	343	317	246	353	2.0%	43.5%
Berkeley	W	5314	90	86	98	82	105	16.7%	28.0%
Broadview	С	7997	134	123	113	107	145	8.2%	35.5%
Brookfield*	S	10324	163	191	179	234	260	59.5%	11.1%
Elmwood Park	N	24517	543	547	584	586	634	16.8%	8.2%
Forest Park	С	14297	152	153	173	163	182	19.7%	11.7%
Franklin Park	W	18435	513	542	490	565	481	-6.2%	-14.9%
Harwood Heights*	N	8529	269	302	284	194	171	-36.4%	-11.9%
Hillside	S	8286	142	135	125	141	128	-9.9%	-9.2%
LaGrange Park*	S	2390	38	40	26	48	61	60.5%	27.1%
Maywood	С	23547	411	465	416	433	498	21.2%	15.0%
Melrose Park	W	25417	875	957	885	992	1052	20.2%	6.0%
Norridge*	N	14529	567	635	601	532	383	-32.5%	-28.0%
North Riverside	S	7382	100	93	104	137	159	59.0%	16.1%
Northlake	W	12836	350	399	369	413	377	7.7%	-8.7%
Oak Park	E	54100	854	739	719	854	881	3.2%	3.2%
River Forest	E	11742	163	161	154	200	190	16.6%	-5.0%
River Grove	W	10571	331	326	340	342	354	6.9%	3.5%
Riverside	S	9346	117	131	136	163	212	81.2%	30.1%
Rosemont*	N	2416	42	45	40	47	39	7.1%	-17.0%
Schiller Park	N	11680	287	300	243	272	257	-10.5%	-5.5%
Stone Park	С	4611	78	92	92	98	102	30.8%	4.1%
Westchester	S	16837	162	177	159	160	210	29.6%	31.3%
Total		323,881	6,727	6,982	6,647	7,009	7,234	7.5%	3.2%

<sup>\*</sup>Only portions of these communities are in-district, however, population figures have been adjusted to reflect only in-district population for those communities.

Table 5: Fall Term District Enrollment Headcount

Data Source: 10<sup>th</sup> day data, American Community Survey (ACS) 2021

# Dual Credit Enrollment, Fall Term, 2020-2024

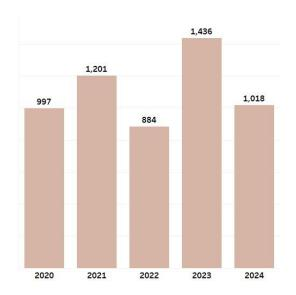


Chart 19: Unduplicated Headcount in Dual Credit Courses

\*Dual credit courses are offered at in-district and out-of-district high schools

Source: 10<sup>th</sup> day data

<sup>\*\*</sup>Population figures are based on Census.gov, American Community Survey(ACS) 2021 Data. Population figures for communities that are partially in the district have been adjusted to reflect only in-district population.

# **Enrollment by Program/Concentration – Fall 2024**

Academic Program	Acpg Title	Curr Code	Counts
AAD.AA.AA	Associate in Arts Degree	U224A	1250
ARC.ARC.AAS	Architecture A.A.S.	C248A	65
ARC.ARC.CERT	Architectural Technology Certificate	C448T	8
ARC.BMA.CERT	Building Information Modeling/BIM Advanced Certificate	C548M	1
ARC.CPT.CERT	Carpentry Certificate	C446G	43
ARC.IBC.AAS	Construction Technology	C235A	42
ARC.PLM.CERT	Plumbing Certificate	C446H	37
ARC.STD.CERT	Architectural Design Certificate	C448X	5
ASD.AS.AS	Associate in Science Degree	U230A	148
AUT.AUT.AAS	Automotive Technology Degree	C247D	163
AUT.AUT.CERT	Automotive Technology Certificate	C347C	74
AUT.BRK.CERT	Brake and Suspension Certificate	C447B	18
AUT.CVT.CERT	Truck Brake and Suspension Certificate	C447G	8
AUT.DSL.AAS	Diesel and Transportation Technology (aas)	C209A	15
AUT.EGP.CERT	Engine Performance Certificate	C447C	33
AUT.ENR.CERT	Light Vehicle Maintenance Certificate	C447D	24
AUT.GMC.AAS	Automotive: General Motors/AC Delco Degree	C247C	29
AUT.PAC.AAS	Honda/Acura (PACT) Degree	C247J	20
AUT.PAC.CERT	Honda/Acura (PACT) Certificate	C347J	37
AUT.SDM.AAS	Automotive Service Department Management Degree	C247E	16
AUT.TDR.CERT	Truck Dr Train Repair Certificate	C447I	3
AUT.TER.CERT	Truck Engine Repair Certificate	C447H	11
AUT.TRN.CERT	Automotive Transmission Repair	C447E	18
BAR.BAR.CERT	Barber Certificate	C319A	9
BES.ANT.AA	Anthropology Emphasis-A.A. Degree	U224A31	7
BES.PHL.AA	Philosophy and Logic Emphasis-A.A. Degree	U224A38	3
BES.PSY.AA	Psychology Emphasis-A.A. Degree	U224A42	187
BES.SWK.AA	Sociology/Social Work Emphasis-A.A. Degree	U224A44	69
BIS.BTC.AAS	Biotechnology Laboratory Technician Degree	C226B	27
BUS.ACC.AAS	Accounting/Finance Degree	C206A	144
BUS.ACC.AS	Associate in Science/Accounting & Business Administration	U230A06	210
BUS.ACC.CERT	Accounting Assistant	C306A	22
BUS.ADA.CERT	Executive Assistant Certificate	C307D	4
BUS.ADM.CERT	Program Assistant Certificate	C407D	10
BUS.BKK.CERT	Bookkeeping Certificate	C416A	18
BUS.CDI.CERT	Cannabis Dispensary Certificate	C408G	7
BUS.CPA.CERT	Certified Public Accountant Pathway (CPA Pathway) Adv Cert	C501A	12

BUS.ETR.CERT	Entrepreneurship Certificate	C406D	17
BUS.FSV.CERT	Financial Services Certificate	C306K	2
BUS.HRM.AAS	Human Resource Management Degree	C206J	27
BUS.HRM.CERT	Human Resource Management Certificate	C306F	18
BUS.MGT.AAS	Business Management Degree	C206B	228
BUS.MGT.CERT	Business Management Certificate	C306B	63
BUS.PAR.CERT	Paralegal Studies Certificate	C510A	9
BUS.SCM.CERT	Supply Chain Management Certificate	C306M	5
BUS.SOC.CERT	Social Media Digital Marketing Certificate	C306L	28
CE.CSM.CERT	Critical Systems Maintenance Certificate	C381A	77
CE.FET.AAS	Facilities Engineering Technology Degree	C280A	940
CE.FET.CERT	Facilities Engineering Technology Certificate	C380A	927
CE.HOS.CERT	Hospitality Facilities Maintenance	C384A	94
CE.HTH.CERT	Healthcare Facilities Maintenance Certificate	C382A	109
CE.MOM.CERT	Mobile Maintenance Certificate	C383A	51
CIS.APL.CERT	A+ Microcomputer Technician Certificate	C407N	25
CIS.CCN.CERT	Cisco Certified Network Associate (ccna) Preparation Cert	C407W	7
CIS.CIS.AAS	Computer Information Systems Degree	C207A	63
CIS.CLD.CERT	Cloud Computing Systems Certificate	C407U	1
CIS.CNT.AAS	Computer Network and Telecommunications Systems Degree	C207F	10
CIS.CSI.AS	Computer Science (Information Systems) Emphasis-A.S. Degree	U230A11	110
CIS.CST.AS	Computer Science (Technical) Emphasis-A.S. Degree	U230A12	91
CIS.CYB.AAS	Cybersecurity & Information Assurance Degree	C207S	81
CIS.CYB.CERT	Cybersecurity & Information Assurance Certificate	C407S	28
CIS.DBS.CERT	Database Systems Certificate	C407V	5
		@ 107 T	
CIS.GPR.AAS	Computer Info Systems-Game & Program Developmt Concentration	C207A	12
CIS.GPR.AAS CIS.LNX.AAS	Concentration Computer Info Systems- LINUX Professional Concentration		12 5
	Concentration	C207A	
CIS.LNX.AAS	Concentration Computer Info Systems- LINUX Professional Concentration	C207A C207A	5
CIS.LNX.AAS CIS.LSA.CERT	Concentration Computer Info Systems- LINUX Professional Concentration Linux System Administrator Certificate	C207A C207A C405C	5
CIS.LNX.AAS CIS.LSA.CERT CIS.NTM.CERT	Concentration Computer Info Systems- LINUX Professional Concentration Linux System Administrator Certificate Network Management Certificate	C207A C207A C405C C407M	5
CIS.LNX.AAS CIS.LSA.CERT CIS.NTM.CERT CIS.NWT.CERT	Concentration Computer Info Systems- LINUX Professional Concentration Linux System Administrator Certificate Network Management Certificate Network Technician Certificate Office Applications Cert-Prep for Microsoft Certification Software Development Degree	C207A C207A C405C C407M C405B	5 1 6 1
CIS.LNX.AAS CIS.LSA.CERT CIS.NTM.CERT CIS.NWT.CERT CIS.OAP.CERT	Concentration Computer Info Systems- LINUX Professional Concentration Linux System Administrator Certificate Network Management Certificate Network Technician Certificate Office Applications Cert-Prep for Microsoft Certification	C207A C207A C405C C407M C405B C407O	5 1 6 1 2
CIS.LNX.AAS CIS.LSA.CERT CIS.NTM.CERT CIS.NWT.CERT CIS.OAP.CERT CIS.SWD.AAS	Concentration Computer Info Systems- LINUX Professional Concentration Linux System Administrator Certificate Network Management Certificate Network Technician Certificate Office Applications Cert-Prep for Microsoft Certification Software Development Degree	C207A C207A C405C C407M C405B C407O C207G	5 1 6 1 2 8
CIS.LNX.AAS CIS.LSA.CERT CIS.NTM.CERT CIS.NWT.CERT CIS.OAP.CERT CIS.SWD.AAS CIS.WEB.CERT	Concentration Computer Info Systems- LINUX Professional Concentration Linux System Administrator Certificate Network Management Certificate Network Technician Certificate Office Applications Cert-Prep for Microsoft Certification Software Development Degree Web Design and Technologies Certificate	C207A C207A C405C C407M C405B C407O C207G C407J	5 1 6 1 2 8 3
CIS.LNX.AAS CIS.LSA.CERT CIS.NTM.CERT CIS.NWT.CERT CIS.OAP.CERT CIS.SWD.AAS CIS.WEB.CERT CIS.WPA.CERT	Concentration Computer Info Systems- LINUX Professional Concentration Linux System Administrator Certificate Network Management Certificate Network Technician Certificate Office Applications Cert-Prep for Microsoft Certification Software Development Degree Web Design and Technologies Certificate Windows Programming Advanced Certificate	C207A C207A C405C C407M C405B C407O C207G C407J C515C	5 1 6 1 2 8 3 2
CIS.LNX.AAS CIS.LSA.CERT CIS.NTM.CERT CIS.NWT.CERT CIS.OAP.CERT CIS.SWD.AAS CIS.WEB.CERT CIS.WPA.CERT	Concentration Computer Info Systems- LINUX Professional Concentration Linux System Administrator Certificate Network Management Certificate Network Technician Certificate Office Applications Cert-Prep for Microsoft Certification Software Development Degree Web Design and Technologies Certificate Windows Programming Advanced Certificate Windows System Administrator Certificate Criminal Justice Administration Emphasis-A.A. Degree Criminal Justice Administration A.A.S. Degree	C207A C207A C405C C407M C405B C407O C207G C407J C515C C407Z	5 1 6 1 2 8 3 2
CIS.LNX.AAS CIS.LSA.CERT CIS.NTM.CERT CIS.NWT.CERT CIS.OAP.CERT CIS.SWD.AAS CIS.WEB.CERT CIS.WPA.CERT CIS.WSA.CERT CJA.CJA.AA	Concentration Computer Info Systems- LINUX Professional Concentration Linux System Administrator Certificate Network Management Certificate Network Technician Certificate Office Applications Cert-Prep for Microsoft Certification Software Development Degree Web Design and Technologies Certificate Windows Programming Advanced Certificate Windows System Administrator Certificate Criminal Justice Administration Emphasis-A.A. Degree	C207A C207A C405C C407M C405B C407O C207G C407J C515C C407Z U224A43	5 1 6 1 2 8 3 2 1 74
CIS.LNX.AAS CIS.LSA.CERT CIS.NTM.CERT CIS.NWT.CERT CIS.OAP.CERT CIS.SWD.AAS CIS.WEB.CERT CIS.WPA.CERT CIS.WSA.CERT CJA.CJA.AA CJA.CJA.AAS	Concentration Computer Info Systems- LINUX Professional Concentration Linux System Administrator Certificate Network Management Certificate Network Technician Certificate Office Applications Cert-Prep for Microsoft Certification Software Development Degree Web Design and Technologies Certificate Windows Programming Advanced Certificate Windows System Administrator Certificate Criminal Justice Administration Emphasis-A.A. Degree Criminal Justice Administration A.A.S. Degree	C207A C207A C405C C407M C405B C407O C207G C407J C515C C407Z U224A43 C243A	5 1 6 1 2 8 3 2 1 74 91
CIS.LNX.AAS CIS.LSA.CERT CIS.NTM.CERT CIS.NWT.CERT CIS.OAP.CERT CIS.SWD.AAS CIS.WEB.CERT CIS.WPA.CERT CIS.WSA.CERT CJA.CJA.AA CJA.CJA.AAS CJA.CJA.AAS	Concentration Computer Info Systems- LINUX Professional Concentration Linux System Administrator Certificate Network Management Certificate Network Technician Certificate Office Applications Cert-Prep for Microsoft Certification Software Development Degree Web Design and Technologies Certificate Windows Programming Advanced Certificate Windows System Administrator Certificate Criminal Justice Administration Emphasis-A.A. Degree Criminal Justice Administration Emphasis-A.S. Degree	C207A C207A C405C C407M C405B C407O C207G C407J C515C C407Z U224A43 C243A U230A43	5 1 6 1 2 8 3 2 1 74 91

COT.MNT.CERT	Construction Management Certificate	C346F	10
DMS.DMS.AAS	Diagnostic Medical Sonography Degree	C217E	49
DMS.DMS.CERT	Diagnostic Medical Sonography Certificate	C317E	1
ECE.CDA.CERT	EC Career Pthwy Level II Cert-Gate to Oppor Level II Creden	C420C	33
EDU.BTH.AA	Early Childhood Associate in Arts Transfer Pathway	U224A14	80
EDU.CCA.CERT	EC Adm & Manage Adv Cert-Gate to Opp Ill Dir Level I Cred	C520A	6
EDU.ECE.AAS	Early Childhood Education A.A.S. Career Pathway	C220A	74
EDU.ECE.CERT	EC Adv Car Path Level III-Gate to Opp Level III Credential	C320A	6
EDU.EED.AA	Education-Elementary Transfer Pathway Emphasis-A.A. Degree	U224A12	58
EDU.ITC.CERT	Infant/Toddler Care Certificate	C420B	28
EDU.SED.AA	Education-Secondary Education Emphasis-A.A. Degree	U224A13	23
EDU.SPC.AA	Education-Special Education Emphasis-A.A. Degree	U224A13	6
EMS.EMS.CERT	Emergency Medical Technician Certificate	C444A	81
ENG.RHT.AA	English and Rhetoric Emphasis-A.A. Degree	U224A21	33
ENT.CAD.CERT	Engineering Technology/CAD Advanced Certificate	C548E	18
ENT.DSN.CERT	Engineering Technology Design Certificate	C348B	13
ENT.ELC.CERT	Engineering Technology/Electrical Certificate	C446I	127
ENT.ENT.AAS	Engineering Technology/Mechanical Design Degree	C248V	77
ENT.FAB.CERT	Engineering Technology/Fabrication Certificate	C448S	3
ENT.MEC.AAS	Engineering Technology/Mechatronics Degree	C249V	50
ENT.MEC.CERT	Engineering Technology/Mechatronics Certificate	C448V	24
ENT.RBW.CERT	Engineering Technology/Robotics Welding Certificate	C448Z	9
ENT.WEL.CERT	Engineering Technology/Welding Certificate	C448Y	76
FET.CMB.CERT	Commercial Building Sustainability Certificate	C385A	904
FIR.BOP.CERT	Basic Operations Firefighter	C444D	3
FIR.FIR.AAS	Fire Science Degree	C243B	51
FIR.FIR.CERT	Fire Science Certificate	C343A	13
GEN.GEN.AGS	Associate in General Studies Degree	L224A	1271
HIA.BKG.AAS	Hospitality Industry Administration: Baking & Pastry Degree	C206M	19
HIA.BKG.CERT	Baking and Pastry Certificate	C306H	25
HIA.BVM.CERT	Beverage Management Certificate	C306J	2
HIA.CUL.AAS	Hospitality Industry Administration Culinary Arts Degree	C206L	41
HIA.CUL.CERT	Culinary Training Certificate	C420A	41
HIA.HMM.AAS	HIA: Hotel/Motel Management Degree	C206H	7
HIA.HMM.CERT	HIA: Hotel/Motel Certificate	C406F	4
HIA.RST.AAS	HIA: Restaurant Management Degree	C206F	3
HIA.RST.CERT	HIA: Restaurant Management Certificate	C306C	3
HRT.GGO.CERT	Horticulture-Greenhouse Grow Certificate	C401H	8
HRT.GRM.CERT	Horticulture-Grounds Maintenance Certificate	C401C	3
HRT.HRT.AAS	Horticulture Degree	C201A	21
HRT.PAA.CERT	Horticulture-Pesticide Applicator Certificate	C401G	4
HRT.SAG.AAS	Horticulture: Sustainable Agriculture Technology Degree	C201E	4

HSE.IWL.CERT	Integrative Wellness Certificate	C437A	3
HSE.PED.AS	Health, Sport & Exercise Science Emphasis-A.S. Degree	U230A36	68
HSE.PTR.CERT	Personal Trainer Certificate	C336A	18
HSE.SCP.CERT	Sports Conditioning Certificate	C436B	3
HSE.SMG.CERT	Sport Management Certificate	C436A	10
MAT.MAT.AS	Mathematics Emphasis-A.S. Degree	U230A27	14
NAS.NAS.CERT	Nurse Assistant Certificate	C417E	82
NUR.NUR.AAS	Nursing, Associate Degree	C218A	67
OPH.OPH.AAS	Ophthalmic Technician Degree	C217I	35
RAS.RAS.AAS	Radiologic Technology Degree	C217C	65
REN.REN.AAS	Renewable Energy Technology Degree	C260A	10
REN.REN.CERT	Renewable Energy Technology Certificate	C360A	7
RSC.RSC.AAS	Respiratory Care	C217D	26
SCI.BIS.AS	Biological Sciences Emphasis-A.S. Degree	U230A26	64
SCI.CHM.AS	Chemistry Emphasis-A.S. Degree	U230A28	13
SCI.DNT.AS	Pre-Dentistry Emphasis-A.S. Degree	U230A30	49
SCI.EGR.AS	Pre-Engineering Emphasis-A.S. Degree	U230A30	103
SCI.ENV.AS	Environmental Science Emphasis-A.S. Degree	U230A29	11
SCI.GOL.AS	Geology Emphasis-A.S. Degree	U230A33	4
SCI.MED.AS	Pre-Medicine Emphasis-A.S. Degree	U230A30	65
SCI.NTR.AS	Pre-Nutrition/Dietetics Emphasis-A.S. Degree	U230A30	16
SCI.NUR.AS	Pre-Nursing Emphasis-A.S. Degree	U230A30	253
SCI.OPT.AS	Pre-Optometry Emphasis-A.S. Degree	U230A30	3
SCI.PHR.AS	Pre-Pharmacy Emphasis-A.S. Degree	U230A30	19
SCI.PHY.AS	Physics Emphasis-A.S. Degree	U230A34	6
SCI.PPO.AS	Pre-Profession Emphasis-A.S. Degree	U230A30	20
SCI.THR.AS	Pre-Occupational Therapy Emphasis-A.S. Degree	U230A30	11
SCI.VET.AS	Pre-Veterinary Emphasis-A.S. Degree	U230A30	34
SOC.ECO.AS	Economics Emphasis-A.S. Degree	U230A08	4
SOC.FLA.AA	Foreign Languages Emphasis-A.A. Degree	U224A16	1
SOC.HIS.AA	History Emphasis-A.A. Degree	U224A46	13
SOC.IBU.AS	International Business Emphasis-A.S. Degree	U230A07	5
SOC.PSC.AA	Political Science Emphasis-A.A. Degree	U224A45	16
SPT.SPT.CERT	Sterile Processing Technician Certificate	C417G	17
SRT.SRT.AAS	Surgical Technology Degree	C216C	30
VIC.DPH.AAS	Digital Photography Degree	C249C	18
VIC.DPH.CERT	Digital Photography Certificate	C348O	13
VIC.GRD.CERT	Visual Communication-Graphic Design Certificate	C348C	29
VIC.VIC.AAS	Visual Communication-Graphic Design Degree	C248C	40
VPA.ART.AA	Art Emphasis-A.A. Degree	U224A50	64
VPA.MCM.AA	Mass Communication/Multimedia Emphasis-A.A. Degree	U224A09	29
VPA.MUS.AA	Music Emphasis-A.A. Degree	U224A51	30
VPA.MUT.AA	Music Technology Emphasis-A.A. Degree	U224A52	17

VPA.SPE.AA	Communication Studies Emphasis-A.A. Degree	U224A23	23
VPA.THE.AA	Theatre Arts Emphasis-A.A. Degree	U224A22	6

Table 6: Fall 2024 Enrollment by Program or Concentration Data Source: 10<sup>th</sup> Day

# Course Section Offering by School and Mode of Delivery–Fall 2024

#### **Definitions**

In Person: Classes meet on campus at scheduled meeting time(s) every week.

Online: Classes held in standard online format.

Hybrid: Classes held in standard online format that also requires on campus instruction.

Flex: Classes meet on campus at scheduled meeting time(s) every week, with an option to synchronously attend

from off campus.

#### **Arts and Sciences**

	In-person		Online		Hybrid	
Department	Count	%	Count	%	Count	%
Behavioral Science	88	59%	60	41%		
College Readiness	5	63%	3	38%		
Counseling	1	50%	1	50%		
Education	11	42%	15	58%		
English	85	85%	14	14%	1	1%
Health, Sport, Exercise Sci	41	85%	6	13%	1	2%
Math	83	77%	25	23%		
Physical and Life Sciences	78	79%	13	13%	8	8%
Social Sciences	28	57%	20	41%	1	2%
Visual Communication	22	96%	1	4%		
Visual, Performing, Comm Arts	64	83%	8	10%	5	6%
Grand Total	506	74%	166	24%	16	2%

Table 7: Fall 2024 Arts and Sciences Course Enrollment

Data Source: Fall 10<sup>th</sup> day

# **Business and Technology**

	In-person		Online		Ну	brid
Department	Count	%	Count	%	Count	%
Architecture	18	100%				
<b>Automotive Technology</b>	34	100%				
Business	41	57%	31	43%		
<b>Computer Science</b>	16	57%	12	43%		
<b>Criminal Justice Admin</b>	33	87%	5	13%		
<b>Engineering Technology</b>	57	100%				
Horticulture	7	88%			1	13%
<b>Hospitality Industry Admin</b>	40	100%				
Renewable Energy Technology	2	100%				
Grand Total	248	84%	48	16%	1	0%

Table 8: Fall 2024 Business and Technology Course Enrollment

Data Source: Fall 10<sup>th</sup> day

#### **Health Careers and Public Services**

	In-person		Online		Hy	brid
Department	Count	%	Count	%	Count	%
Allied Health	19	61%	10	32%	2	6%
Barber	4	100%				
Diagnostic Medical Sonography	10	83%	2	17%		
<b>Emergency Medical Technology</b>	15	100%				
Fire Science Technology	10	100%				
Medical Assistant	5	100%				
Nurse Assistant	9	100%				
Nursing	39	100%				
Ophthalmic Technician	8	100%				
Radiologic Technology	19	100%				
Respiratory Care	6	100%				
Sterile Processing	5	100%				
Surgical Technology	6	100%				
Grand Total	155	92%	12	7%	2	1%

Table 9: Fall 2024 Health Careers and Public Services Course Enrollment

Data Source: Fall 10<sup>th</sup> day

#### **Adult Education**

	In-person		Online		Flex	
Department	Count	%	Count	%	Count	%
Adult Literacy	2	3%	18	29%	42	68%
English As a Second Language	13	15%	13	15%	58	69%
Grand Total	15	10%	31	21%	100	68%

Table 10: Fall 2024 Adult Education Course Enrollment

Data Source: Fall 10<sup>th</sup> day

# **Continuing Education**

	In-person		Online		Hyl	brid
Department	Count	%	Count	%	Count	%
<b>Community Education</b>	115	64%	64	36%		
Continuing Education	45	13%	314	87%		
<b>Ctr for Business and Prof Dev</b>	2	100%				
Ctr for Health Professionals	18	75%	4	17%	2	8%
<b>Facilities Engineering &amp; Tech</b>			1	100%		
Grand Total	180	32%	383	68%	2	0%

Table 11: Fall 2024 Continuing Education Course Enrollment Data Source: Fall  $10^{\rm th}$  day

# **Degree Completions**

# Completers Counts/Degrees Awarded Counts, FY20-FY24

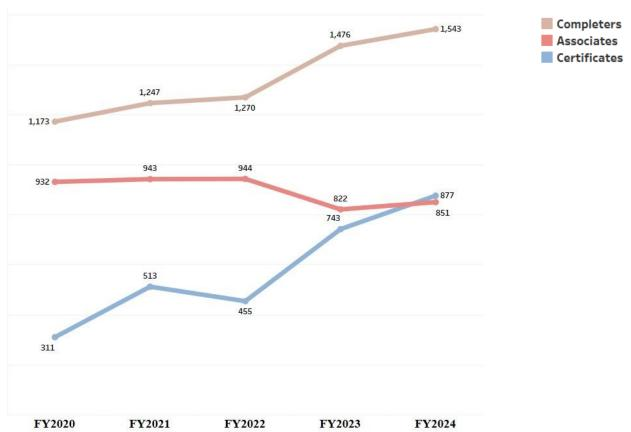


Chart 20: Fiscal Year Completions – 5-yr Trend Data Source: IPEDS Fall Completions Report

# **Completers by Subject/Department and Fiscal Year**

Department	FY20	FY21	FY22	FY23	FY24
Architecture	10	18	25	23	15
Associate in Arts Degree	335	443	360	378	448
Associate in Science Degree	217	191	178	166	185
<b>Automotive Technology</b>	24	39	39	31	44
Biotechnology	4	10	11	5	2
Business	38	36	39	51	60
Computer Science	13	25	22	26	22
<b>Construction Technology</b>					1
<b>Continuing Education</b>	71	69	51	47	46
Criminal Justice Administration	18	13	24	222	187
Diagnostic Medical Sonography	3	20	37	20	25
Education	10	9	12	4	9
<b>Emergency Medical Technology</b>	12	6	5	61	81
<b>Engineering Technology</b>	36	54	46	70	72
Facilities Engineering & Technology			1		3
Fire Science Technology		6	11	10	8
General Studies	144	112	111	75	79
Health, Sport, Exercise Science		3		2	7
Horticulture	5	15	5	7	7
<b>Hospitality Industry Admin</b>	31	14	14	6	23
Medical Assistant	23	20	18	7	15
Nuclear Medicine Technology	11	11	8		
Nurse Assistant	106	56	144	176	130
Nursing	44	60	59	67	35
Ophthalmic Technician	16	1	27	12	12
Radiologic Technology	26	29	27	27	21
Renewable Energy Technology		2	1	1	8
Sterile Processing		4	7		24
Surgical Technology	14	14	12	7	16
Visual Communication	13	11	21	9	17

Table 12: Fiscal Year Completers by Department, 5-yr Trend

Data Source: Colleague ODS Production

# **Completion by Degrees/Certificates and Fiscal Year**

Department	Degree or Certificate	Acad Programs	FY20	FY21	FY22	FY23	FY24
Architecture	Associate	ARC.IBC.AAS	1	1	2	2	2
		ARC.ARC.AAS	2	4	6	3	3
	Certificate	ARC.CPT.CERT	2	6	6	11	8
		ARC.PLM.CERT	1	2	4	2	1
		ARC.ARC.CERT	2		3	1	1
		ARC.STD.CERT	4	2	5	2	2
		ARC.BMA.CERT	3	5	9	6	3
Associate in Arts	Associate	AAD.AA.AA	335	354	338	298	345
Degree	Certificate	AAC.CRD.CRD		157	55	105	136
Associate in Science Degree	Associate	ASD.AS.AS	217	191	178	166	185
Automotive Technology		AUT.GMC.AAS		14	6	4	4
		AUT.AUT.AAS	9	8	9	11	12
		AUT.SDM.AAS	8	8	7	3	
		AUT.PAC.AAS			2	2	
	Certificate	AUT.AUT.CERT	4	14	9	2	9
		AUT.PAC.CERT		6	3	4	8
		AUT.BRK.CERT	2	19	8	4	25
		AUT.EGP.CERT	1	18	7	3	13
		AUT.ENR.CERT	7	19	8	7	19
		AUT.TRN.CERT	1	18	7	2	12
		AUT.CVT.CERT			8		
Biotechnology	Associate	BIS.BTC.AAS	4	10	11	5	2
Business	Associate	BUS.ACC.AAS	4	6	1	5	4
		BUS.MGT.AAS	9	8	4	17	29
		BUS.HRM.AAS	4	3	5	5	8
	Certificate	BUS.ACC.CERT	3	1	2	3	2
		BUS.MGT.CERT	6	4	3	6	5
		BUS.HRM.CERT	2	2	4	5	4
		BUS.ADA.CERT	1				1
		BUS.ETR.CERT	1		4	3	3
		BUS.ADM.CERT			3	2	
		BUS.MEA.CERT	3	4			
		BUS.BKK.CERT	6	7	15	6	9
		BUS.CPA.CERT		1	3	3	
		BUS.PAR.CERT					1

		CIS.CIS.AAS	2	2	2	4	4
	Associate	CIS.CNT.AAS	1	2	2	1	
		CIS.CYB.AAS		3	4	1	3
		CIS.SAD.CERT				1	1
		CIS.NWT.CERT				1	2
		CIS.LSA.CERT					1
		CIS.WEB.CERT	1	1	1	1	
C		CIS.NTM.CERT				1	2
<b>Computer Science</b>		CIS.APL.CERT	3	12	4	10	12
	Certificate	CIS.OAP.CERT	3	5	1	2	1
		CIS.CYB.CERT	3			1	2
		CIS.DBS.CERT		1	1		
		CIS.CCN.CERT				3	
		CIS.SYA.CERT		1			
		CIS.WSA.CERT					1
		CIS.WPA.CERT			8	3	
Construction Technology	Certificate	COT.MNT.CERT					1
	Associate	CE.FET.AAS	32	40	29	31	18
Continuing		CE.FET.CERT	42	36	25	24	32
Education	Certificate	CE.CSM.CERT					2
		CE.HTH.CERT			1		1
	Associate	CJA.CJA.AAS	17	13	21	19	12
<b>Criminal Justice</b>		CJA.LAE.CERT	1		3		
Admin	Certificate	CJA.ROT.CERT				36	20
		CJA.PAT.CERT				167	155
Diagnostic Medical	Associate	DMS.DMS.AAS		20	37	20	24
Sonography	Certificate	DMS.DMS.CERT	3				1
	Associate	EDU.ECE.AAS	2		4	2	2
		EDU.ECE.CERT	3	2			
Education	Certificate	EDU.ITC.CERT	5	3	2		3
	Certificate	ECE.CDA.CERT	3	4	6	1	5
		EDU.CCA.CERT				1	1
Emergency Medical Technology	Certificate	EMS.EMS.CERT	12	6	5	61	81
	Associate	ENT.ENT.AAS	9	10	8	11	8
Enginessina	Associate	ENT.MEC.AAS	7	12	4	9	1
Engineering Technology		ENT.DSN.CERT	13	3	3	1	2
Telmology	Certificate	ENT.ELC.CERT			3	11	14
		ENT.FAB.CERT			1		

		ENT.MEC.CERT	6	3	3	4	4
		ENT.WEL.CERT	5	26	24	34	37
		ENT.CAD.CERT	7	7	7	2	12
Facilities Engineering & Tech	Certificate	FET.CMB.CERT			1		3
Fire Science	Associate	FIR.FIR.AAS		6	9	7	7
Technology	Certificate	FIR.FIR.CERT			3	3	2
<b>General Studies</b>	Associate	GEN.GEN.AGS	125	93	93	72	65
		HSE.PTR.CERT		3		2	3
Health, Sport,	Certificate	HSE.SMG.CERT					4
Exercise Sci	Cermicate	HSE.SCP.CERT					2
		HSE.IWL.CERT				1	3
	Associate	HRT.HRT.AAS	2	1	1	3	
	Associate	HRT.SAG.AAS	2				
		HRT.LND.CERT	1				
Hautiaultuus		HRT.GRM.CERT					2
Horticulture	Certificate	HRT.SUS.CERT	1	1			
	Certificate	HRT.AGR.CERT		1			
		HRT.PAA.CERT		13	4	1	1
		HRT.GGO.CERT		11	4	3	5
		HIA.RST.AAS	5	3	1		1
	Associate	HIA.HMM.AAS	1	1	4		1
	Associate	HIA.CUL.AAS	8	2	4	4	9
		HIA.BKG.AAS	6	4			4
<b>Hospitality Industry</b>		HIA.RST.CERT					3
Admin		HIA.BKG.CERT	4	1	4		5
	C4:6:4-	HIA.HMM.CERT		1			
	Certificate	HIA.CKD.CERT	1				
		HIA.BRD.CERT	4				
		HIA.CUL.CERT	4	2	2	2	7
Medical Assistant	Certificate	CMA.CMA.CERT	23	20	18	7	15
Nuclear Medicine Technology	Associate	NUM.NUM.AAS	11	11	8		
Nurse Assistant	Certificate	NAS.NAS.CERT	106	56	144	176	130
Nursing	Associate	NUR.NUR.AAS	44	60	59	67	35
Ophthalmic Technician	Associate	OPH.OPH.AAS	16	1	27	12	12
Radiologic Technology	Associate	RAS.RAS.AAS	26	29	27	27	21
Renewable Energy	Associate	REN.REN.AAS			1	1	2
Technology	Certificate	REN.REN.CERT		2			6

<b>Sterile Processing</b>	Certificate	SPT.SPT.CERT		4	7		24
<b>Surgical Technology</b>	Associate	SRT.SRT.AAS	14	14	12	7	16
	Associate  Certificate	VIC.VIC.AAS	5	4	13	2	10
¥7° 1		VIC.DPH.AAS	4	5	5	1	2
Visual Communication		VIC.GRD.CERT	2	2	3	5	6
Communication		VIC.DPH.CERT	5	1	1	1	1
		VIC.LDS.CERT	1				

Table 13: Fiscal Year Completion by Degree, 5-yr Trend Data Source: ICCB Annual Enrollment and Completions file (A1);

ICCB Annual Completions (A2) file

## **Student Success**

#### Outcomes after Eight Years: Full-Time, First-Time Students, 2015-16 Cohort

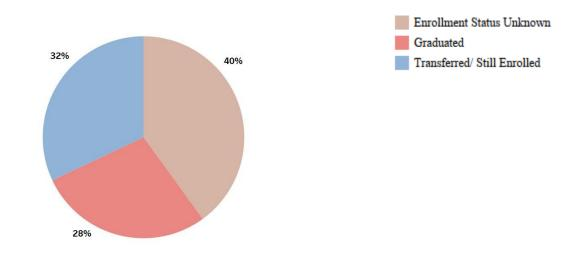


Chart 21: 8-yr Outcomes for Full-Time First-Time Degree/Certificate Seeking Students Data Source: IPEDS Outcome Measures Survey, Winter 2023

# Retention Rate of Full-Time, First-Time Degree/Certificate Seeking Students By Attendance Status and Cohort Year

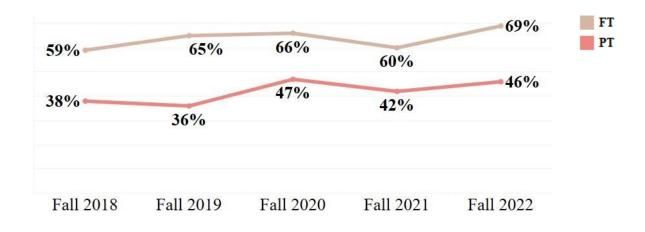


Chart 22: Fall to Fall Retention by Cohort Year – 5-yr Trend Data Source: IPEDS Fall Enrollment Report, Spring 2023

#### Graduation Rate of Full-Time, First-Time Degree/Certificate Seeking Students

within 3 Years (150% of normal time to program completion), by Race/Ethnicity and Cohort Year

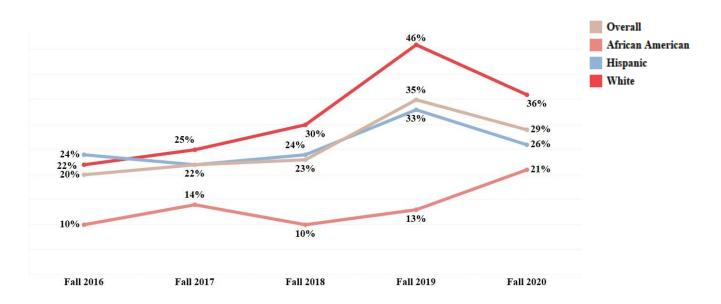


Chart 23: Graduation Rate by Cohort Year – 5-yr Trend Data Source: IPEDS Graduation Rate Report, Winter 2023

#### Transfer-out Rate of Full-Time, First-Time Degree/Certificate Seeking Students

within 3 Years (150% of normal time to program completion), by Cohort Year

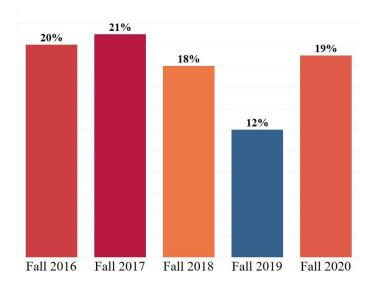


Chart 24: Transfer Rate by Cohort Year – 5-yr Trend Data Source: IPEDS Graduation Rate Report, Winter 2023

# **Top Four-Year Institutions Triton Students Transferred**

College Name
UNIVERSITY OF ILLINOIS CHICAGO
ELMHURST UNIVERSITY
DOMINICAN UNIVERSITY
NORTHEASTERN ILLINOIS UNIVERSITY
ILLINOIS STATE UNIVERSITY
UNIVERSITY OF ILLINOIS URBANA- CHAMPAIGN
CHAMBERLAIN UNIVERSITY
NATIONAL LOUIS UNIVERSITY
CONCORDIA UNIVERSITY
SOUTHERN ILLINOIS UNIVERSITY
CARBONDALE
DEPAUL UNIVERSITY
NORTHERN ILLINOIS UNIVERSITY
GOVERNORS STATE UNIVERSITY-
UNDERGRADS
COLUMBIA COLLEGE CHICAGO
ILLINOIS INSTITUTE OF TECHNOLOGY
LOYOLA UNIVERSITY CHICAGO
AURORA UNIVERSITY
OAK POINT UNIVERSITY
LEWIS UNIVERSITY
ROOSEVELT UNIVERSITY

Table 14: FY2024 Top 4-yr Transfer-To Institutions

Data Source: ICCB Annual Enrollment and Completions file (A1);

National Student Clearinghouse Data

# **Tuition, Fees, and Financial Aid**

#### **Tuition**

Residency Status	Cost Per Credit Hour
In-District	\$153.00
Out-of-District	\$387.00
Out-of-State/International Visa	\$495.00

Table 15: Fall 2024 Tuition Charge by Residency

Data Source: Triton College Catalog

#### **Fees**

Fee Type	Cost Per Credit Hour
Student Services	\$7
Auxiliary	\$1
Registration	\$2
Technology	\$6
Online Course	\$25 (Per Course)

Table 16: Fall 2024 Fees

Data Source: Triton College Catalog

## Financial Aid (All Students) - Fall 2022

	Pell Grants	Federal Student Loans
Number of students who were awarded aid	2232	203
Percentage who were awarded aid	26%	2%
Total amount of aid awarded	\$9,091,797	\$1,026,379
Average amount of aid awarded	\$4,073	\$5,056

Table 17: Fall 2022 Undergraduate Financial Aid

Data Source: IPEDS Student Financial Aid Survey, 2023- 2024

## Financial Aid (Full-Time, First-Time Students) – Fall 2022

	Pell Grants	Federal Student Loans	State/local Grants or Scholarships	Institutional Grants or Scholarships
Number of students who were awarded aid	466	24	375	232
Percentage who were awarded aid	46%	2%	37%	23%
Total amount of aid awarded	\$2,304,561	\$84,361	\$728,841	\$1,187,519
Average amount of aid awarded	\$4,945	\$3,515	\$1,944	\$5,119

Table 18: Fall 2021 Full-Time, First-Time Student Financial Aid Data Source: IPEDS Student Financial Aid Survey, 2023- 2024

# **Employees**

## **Employment Status Breakdown: Fall 2024**

	Instructional	Non-Instructional	Total
Full-Time	107	327	434
Part-Time	426	250	676
Total	533	577	1110

Table 19: Fall 2024 Employment Status

Data Source: ICCB Faculty, Staff, and Salary (C1) Report

## Instructional/Non-Instructional, by Race/Ethnicity and Gender Identity: Fall 2024

		Instructional			Non-Instructional					Total
	Male	Female	Gender Other	Total	Male	Female	Gender Other	Gender Unknown	Total	
American Indian		1		1		1			1	2
Asian	15	14	2	31	10	7	2		19	50
<b>Black or African American</b>	23	37	1	61	29	57	1		87	148
Hawaiian/Pacific Islander	0			0					0	0
Hispanic	24	17	1	42	84	100	4	1	189	231
Two or More Races	0			0		0			0	0
Unknown	12	18		30	6	4		4	14	44
White	220	146	2	368	105	155	4	3	267	635
Grand Total	294	233	6	533	234	324	11	8	577	1110

Table 20: Fall 2024 Employment Status, Race/Ethnicity and Gender Identity

Data Source: ICCB Faculty, Staff, and Salary (C1) Report

# **Facilities**

Building ID	Building Name	Square Footage
A	Learning Resource Center	126,589
В	Student Center	76,085
C	C Building	16,160
D	D Building	48,726
Е	E Building	48,726
F	F Building	48,726
G	G Building	48,726
Н	H Building	70,000
Ι	Cernan Earth and Space Center	13,354
J	J Building	39,216
M	M Building	44,923
N	N Building	21,434
O	O Building	22,230
P	P Building	7,031
R	R Building	126,055
Т	T Building	83,620

Table 21: Fall 2024 Campus Facilities Footage

Data Source: ICCB Facilities Report

# **Finance**

#### **Revenues**

Local Tax Revenue	\$ 34,027,462
ICCB Grants	\$ 6,080,129
Federal Revenue	\$ 1,992,246
Student Tuition and Fees	\$ 23,997,459
All Other Revenue	\$ 3,735,485
Total	\$ 69,812,781

Table 22: Fiscal Year 2023 Operating Revenue Data Source: Triton College 2023 Annual Report

# **Expenditures by Program**

Instruction	\$ 16,796,247
Academic Support	\$ 4,872,010
Student Services	\$ 4,966,629
Public Service	\$ 1,685,568
Operation & Maintenance	\$ 11,275,678
Institutional Support	\$ 11,789,725
Scholarships, Grants & Waivers	\$ 5,212,128
Total	\$ 56,597,985

Table 23: Fiscal Year 2023 Operating Expenditures Data Source: Triton College 2023 Annual Report